# **Bright Lord**

## **Bonus Images**

There are bonus images in the game. You can unlock them, by clicking on a small bright lord's head in some scenes.

Bright Lord's head appearance (normal vs. indicated):





Here are the locations of these heads:

#### Phase 1 [v0.6c]

Act I Someone is watching us

Living room

**Forest** 

Act II Not Alone

**Dining room** 

Chloe's room

Mall, car park

Emily & MC's room

Act III No choice

**Hospital** 

Megan's office

**Basement** 

Megan's office

Act IV Resurface

Bob's office

Mom's car

Mom's room

Emily & MC's room

Bob's house

Act V You Fool

Photo studio

Mom's room

Chloe's room

**Boutique** 

Megan's office

Emily & MC's room

**Bathroom** 

**Dining Room** 

Megan's limousine

**Basement** 

Act VI Broken Promise

The void

Dad's office in the past / a few scenes later

Dad's office in the past / a few scenes later

Megan's office

Megan's office (after runaway)

Motel room

Motel room (after wake up)

Motel Bathroom

Photo studio

Liraz's house

#### Phase 2 [v0.1b]

Dad's office in the past

Leo's house

Act VII Hostage

Photo studio

Megan's office

MC's room (new house)

Mom's car


**Forest** 

Dining Room (new house)

# Phase 1 [v0.6c]

## Act I Someone is watching us

### Living room



#### Forest




## **Act II Not Alone**

## Dining room




## Chloe's room



## Mall, car park



Emily & MC's room



## **Act III No choice**

## Hospital

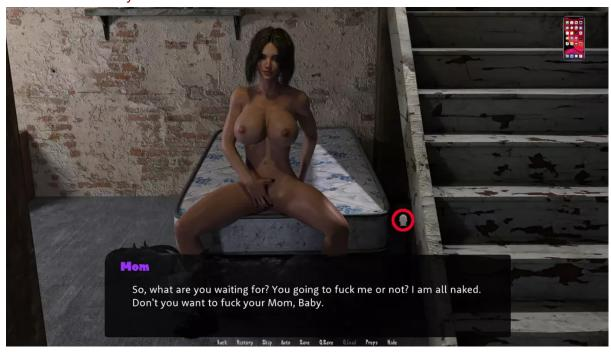


## Megan's office

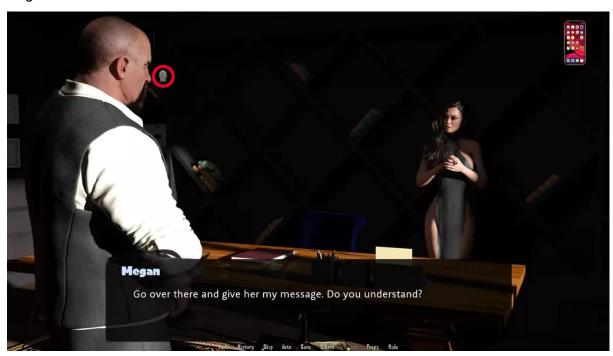


#### Basement

NOTE: available if you choose Mom first

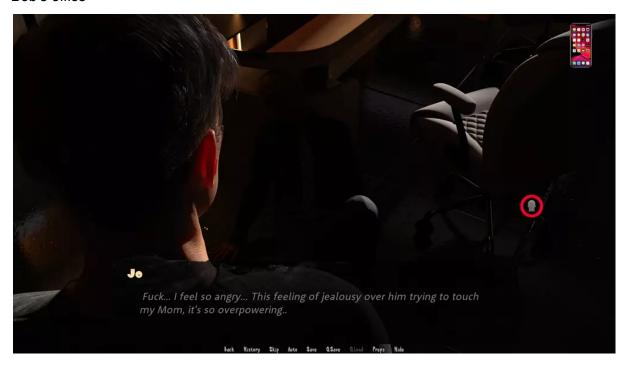


### Megan's office



## **Act IV Resurface**


#### Bob's office



#### Mom's car



## Mom's room



Emily & MC's room

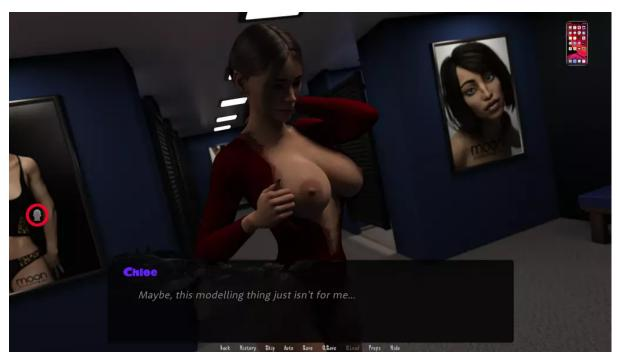


### Bob's house



## **Act V You Fool**

## Photo studio



#### Mom's room



#### Chloe's room

NOTE: available if you agree that she needs that job



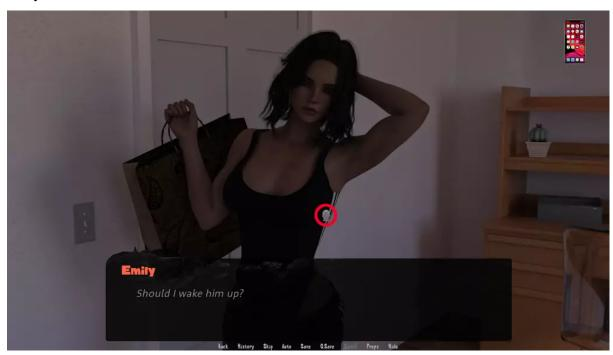
## Boutique



## Megan's office



Emily & MC's room



#### Bathroom



## Dining Room



### Megan's limousine

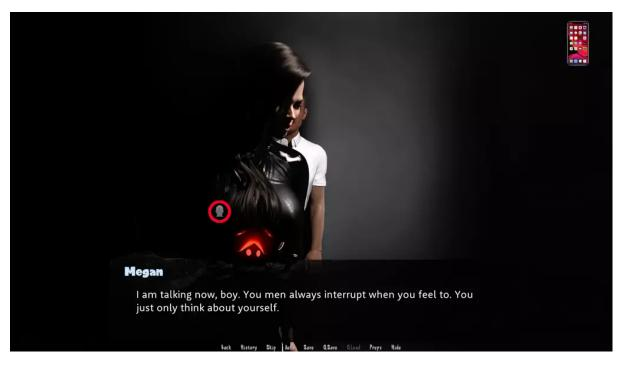


#### Basement



## **Act VI Broken Promise**


### The void



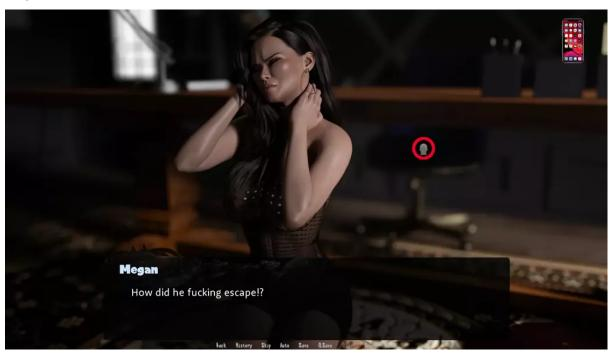
## Dad's office in the past / a few scenes later



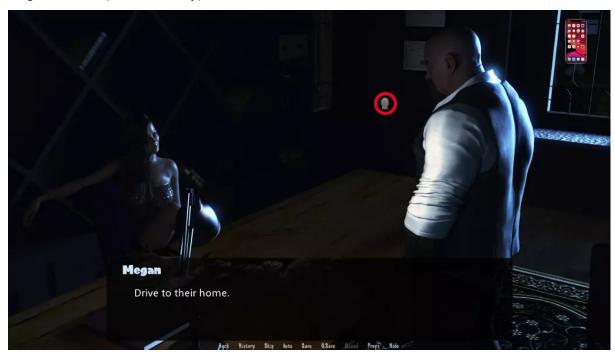
### Dad's office in the past / a few scenes later



## Megan's office



## Megan's office (after runaway)

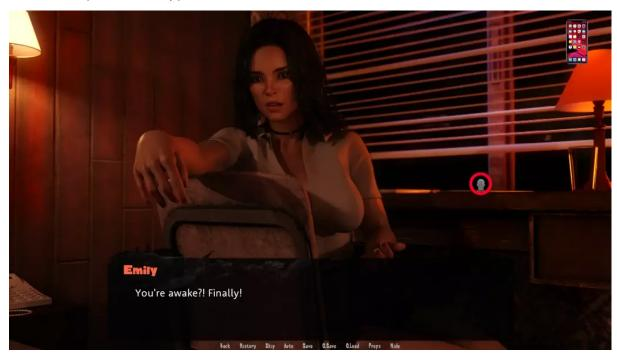


### Motel room

NOTE: available if tried to calm them down




## Motel room (after wake up)




#### Motel Bathroom


NOTE: available if Emily love has at least 8 points and you choose "I will get the energy my way" and then choose "Inside her Mouth"



#### Photo studio



### Liraz's house

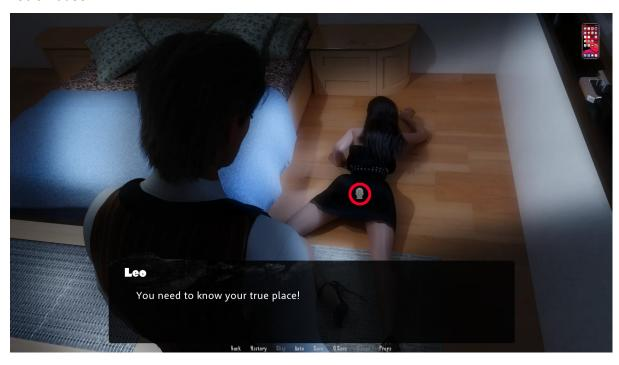


# Phase 2 [v0.1b]

Dad's office in the past




#### Leo's house

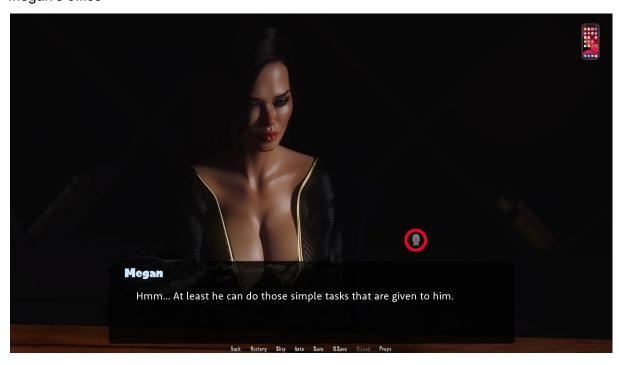


# **Act VII Hostage**


### Photo studio



## Megan's office

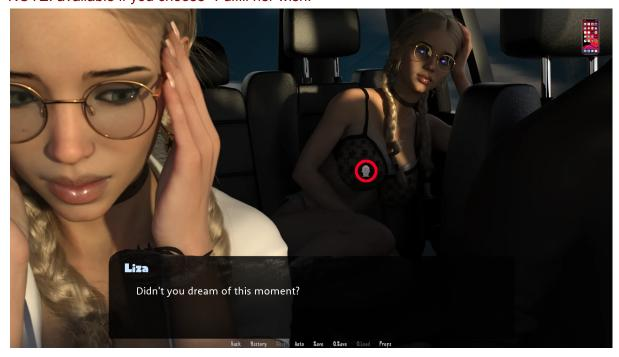


## MC's room (new house)

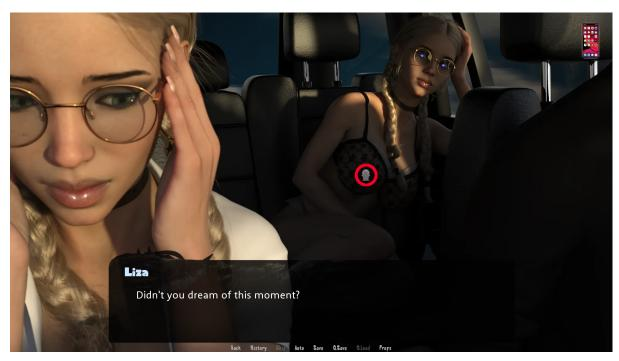


## Mom's car

NOTE: available if you choose "Fulfill her wish."



## Forest



## Dining Room (new house)

